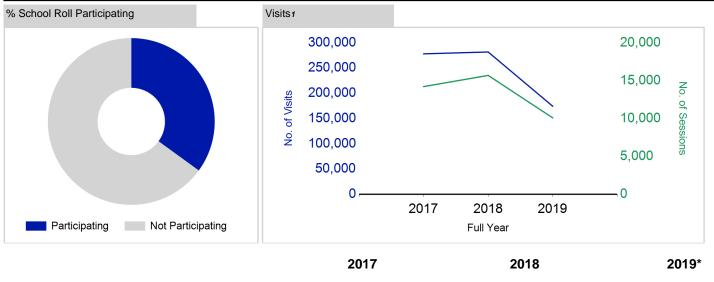
Term Report: Aberdeen City Council

Academic Year: 2019/20 - incomplete data, Term(s): Full Year

Sport for Life

sportscotland

the national agency for sport



	2017	2018	2019*
	Full Year	Full Year	Full Year
Sessions	14,214	15,693	10,084
% Purely voluntary	67%	61%	59%
Blocks3	1481	1588	1152
Sessions / Block4	9.6	9.9	8.8
Different Activities	45	43	38
Visits ₁	278,089	281,742	174,284
% Female	44%	46%	42%
Participants ₂	8,760	9,044	8,083
Total School Roll	22,599	23,208	23,123
% Participating	39%	39%	35%
Deliverers ₅	875	980	N/A
% Volunteers	91%	91%	N/A
Qualified Volunteers	372	434	N/A
Secondary Pupils	191	259	N/A
Total Deliverer Sessions6	32,687	35,637	23,165
Avg. Deliverers Sessions / Deliverers	37.4	36.4	N/A
School Club Links	1,064	753	657
Schools with at least one link	63	62	63
Clubs with at least one link	105	60	72

School Club Links	1,064	753	657
Schools with at least one link	63	62	63
Clubs with at least one link	105	60	72

* 2019-20 data is incomplete and not all data has been validated due to COVID-19 disruption. Term 1 data was not affected.

- 1. Visits are the number of times pupils have attended activities. These figures do not represent the participant figure, and instead should only be taken as indicative of participation.
- 2. Participants are pupils who have attended at least one session of Active Schools supported activity across the selected year/term (whether this was in a single or multiple school activity).

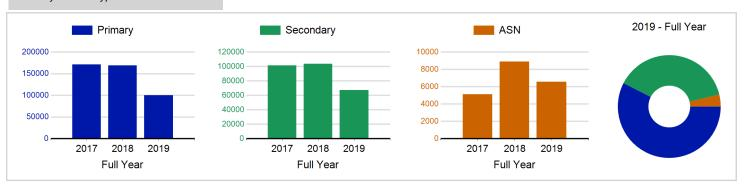
 3. Activities are recorded in ASMO as 'blocks' which are made up of a group of 'sessions'.

- 4. The Avg Sessions / Blocks figure shows the average number of sessions within a block'.

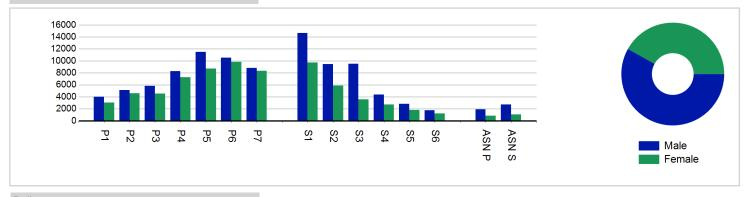
 5. Deliverers are people who have deliverer at least one session of Active Schools supported activity across the selected year/term.

 6. Deliverer Sessions are the 'visits' deliverers have made to activities. These figures do not represent the total deliverer figure, and should only be taken as indicative of delivery. Deliverer information is only available at the local authority level.
- 7. School Roll details are taken from the Pupil Census as at September of the Academic Year. Summaries available at http://www.gov.scot/topics/statistics/browse/school-education/datasets 8. Participant data collection 2011 onwards

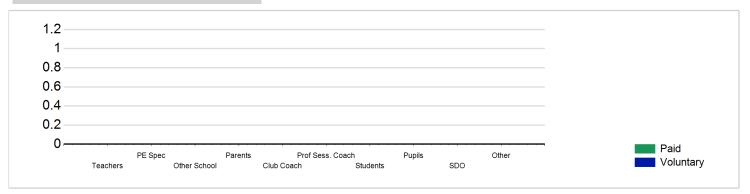
Visits₁ by School Type



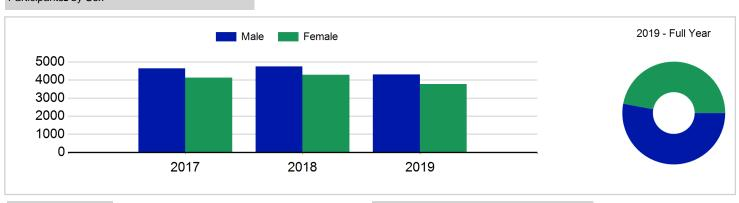
Visits1 by Year Group and Sex



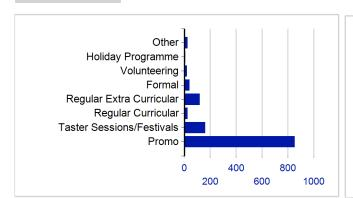
Deliverers5



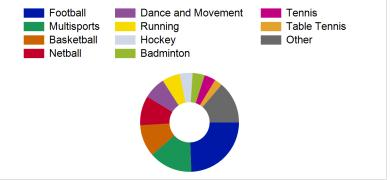
Participants₂ by Sex



School/Club Links



Top 10 Activities. by Visits



Term Report: Aberdeen City Council

Academic Year: 2019/20 - incomplete data, Term(s): Full Year

Sport for Life

sportscotland the national agency for sport

P1	Male	Female			
D1		i ciliale		Paid	Voluntary
FI	3,999	3,052	Teachers	0	0
P2	5,127	4,592	PE Spec	0	0
P3	5,799	4,523	Other School	0	0
P4	8,273	7,235	Parents	0	0
P5	11,499	8,690	Club Coach	0	0
P6	10,540	9,804	Prof Sess. Coach	0	0
P7	8,830	8,329	Students	0	0
			Pupils	0	0
S1	14,643	9,709	SDO	0	0
S2	9,468	5,846	Other	0	0
S3	9,497	3,573	Total	N/A	N/A
S4	4,357	2,732	_		
S5	2,831	1,792			
S6	1,769	1,205			
ASN P	1,932	841			
ASN S	2,735	1,062			
Total	101,299	72,985			
Participants2 by Sex					
Male		4,310			
Female		3,773			
Total		8,083			